# Zibo Seno Electronic Engineering Co., Ltd.



## 6.0A STANDARD DIODE

#### **Features**

- Diffused Junction
- Low Forward Voltage Drop
- High Current Capability
- High Reliability
- High Surge Current Capability

## **Mechanical Data**

Case: R-6/P-600, Molded Plastic

Terminals: Plated Leads Solderable per

MIL-STD-202, Method 208

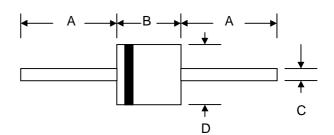
Polarity: Cathode Band

Weight: 2.1 grams (approx.)

Mounting Position: Any

Marking: Type Number

Lead Free: For RoHS / Lead Free Version



R-6/P-600							
Dim	Min	Max					
Α	25.4	_					
В	8.60	9.10					
С	1.10	1.30					
D	8.60	9.10					
All Dimensions in mm							

## Maximum Ratings and Electrical Characteristics @T<sub>A</sub>=25°C unless otherwise specified

Single Phase, half wave, 60Hz, resistive or inductive load. For capacitive load, derate current by 20%.

Characteristic	Symbol	P600A	P600B	P600D	P600G	P600J	P600K	P600M	Unit
Peak Repetitive Reverse Voltage Working Peak Reverse Voltage DC Blocking Voltage	Vrrm Vrwm Vr	50	100	200	400	600	800	1000	<b>V</b>
RMS Reverse Voltage	VR(RMS)	35	70	140	280	420	560	700	V
Average Rectified Output Current (Note 1) @T <sub>A</sub> = 50°C	lo	6.0					Α		
Non-Repetitive Peak Forward Surge Current 8.3ms Single half sine-wave superimposed on rated load (JEDEC Method)	IFSM	250					А		
Forward Voltage @I <sub>F</sub> = 6.0A	VFM	1.0					V		
Peak Reverse Current @T <sub>A</sub> = 25°C At Rated DC Blocking Voltage @T <sub>A</sub> = 100°C	lгм	2.0 100					μΑ		
Typical Thermal Resistance Junction to Ambient (Note 1)	$R_{ heta}$ JA	10					°C/W		
Operating Temperature Range	Tj	-55 to +150					°C		
Storage Temperature Range	Тѕтс			-	55 to +15	0			°C

Note: 1. Leads maintained at ambient temperature at a distance of 9.5mm from the case

2. Measured at 1.0 MHz and applied reverse voltage of 4.0V D.C.

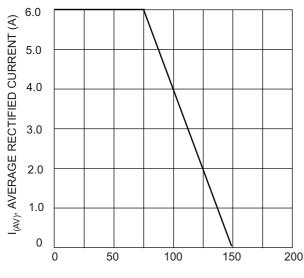
# Zibo Seno Electronic Engineering Co., Ltd.



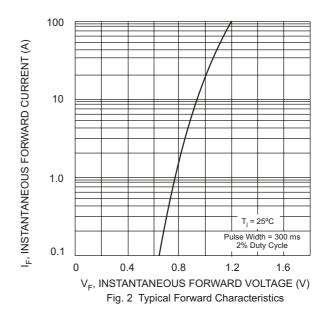
# P600A - P600M







TA, AMBIENT TEMPERATURE (°C) Fig. 1 Forward Current Derating Curve



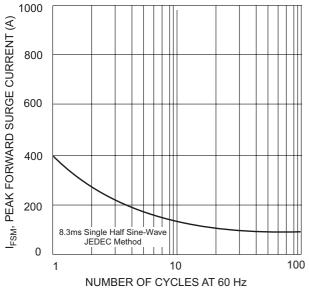


Fig. 3 Maximum Non-Repetitive Peak Forward Surge Current

